



Features

- Meets UL/EN/IEC60601-1-2, 4th edition for EMC*
- Approved to EN/IEC/UL60601-1, 3rd edition with isolation levels which satisfy the 2 MOPP requirements
- Meets DoE Efficiency Level VI Requirements
 - No load input power
 - Average Efficiency
- Up to 60W of AC-DC Power
- Universal Input 90-264Vac Input Range
- Desktop Style Package
- Meets EN55011/CISPR11, FCC Part 15.109
 Class B Conducted & Radiated Emissions, with 6db margin
- E-cap life of >7 years
- 3 Year Warranty
- IP22 Rated Enclosure



1

Description

A high performance AC to DC external power supply family designed for medical applications. The ME60A Medical Series low power external AC-DC power supplies are approved to safety EN/IEC/UL60601-1, 3rd edition and EN/IEC/UL60601-1-11:2010 for Home Healthcare (non-hospital use) applications with and isolation levels which satisfy the 2 MOPP requirements and designed to UL/EN/IEC60601-1-2, 4th edition for EMC. The ME60A Series models will operate at universal input range of 90 to 264Vac over the wide temperature range of -20°C to +50°C, delivering full rated output power up to +40°C and applicable output power derating at 50°C. These models are available in desktop versions, include an IP22 rating per IEC60529 for the enclosure, and the output cable can be terminated at a variety of output connectors.

Model Selection

| Model | | Output | Output | Ripple & | Line | Load | Output | Input |
|--------------|-------|---------|--------|--------------------|------------|------------|---|---|
| Number | Volts | Current | Power | Noise ¹ | Regulation | Regulation | Connector | Configuration |
| ME60A0551F01 | 5.0V | 7.00A | 35W | 75mV pk-pk | ±1% | ±5% | 6 pin Molex Type ² | |
| ME60A1203F01 | 12.0V | 5.00A | 60W | 120mV pk-pk | ±1% | ±5% | 2.5 x 5.5 x 9.5mm Straight Barrel Type, center positive | Class I Desktop, IEC60320 C14 Receptacle |
| ME60A1503F01 | 15.0V | 4.00A | 60W | 150mV pk-pk | ±1% | ±5% | | |
| ME60A1803F01 | 18.0V | 3.30A | 60W | 180mV pk-pk | ±1% | ±5% | | |
| ME60A2403F01 | 24.0V | 2.70A | 60W | 240mV pk-pk | ±1% | ±5% | | |
| ME60A4803F01 | 48.0V | 1.35A | 60W | 480mV pk-pk | ±1% | ±5% | | |
| ME60A0551N01 | 5.0V | 7.00A | 35W | 75mV pk-pk | ±1% | ±5% | 6 pin Molex Type ³ | |
| ME60A1203N01 | 12.0V | 5.00A | 60W | 120mV pk-pk | ±1% | ±5% | 2.5 x 5.5 x 9.5mm Straight Barrel Type, | 01 115 11 |
| ME60A1503N01 | 15.0V | 4.00A | 60W | 150mV pk-pk | ±1% | ±5% | | Class II Desktop, IEC60320 C8 Receptacle |
| ME60A1803N01 | 18.0V | 3.30A | 60W | 180mV pk-pk | ±1% | ±5% | | |
| ME60A2403N01 | 24.0V | 2.70A | 60W | 240mV pk-pk | ±1% | ±5% | center positive | |
| ME60A4803N01 | 48.0V | 1.35A | 60W | 480mV pk-pk | ±1% | ±5% | | |
| ME60A0551Q01 | 5.0V | 7.00A | 35W | 75mV pk-pk | ±1% | ±5% | 6 pin Molex Type ³ | |
| ME60A1203Q01 | 12.0V | 5.00A | 60W | 120mV pk-pk | ±1% | ±5% | 2.5 x 5.5 x 9.5mm Straight Barrel Type, center positive | Class II Desktop, IEC60320 C18 Receptacle |
| ME60A1503Q01 | 15.0V | 4.00A | 60W | 150mV pk-pk | ±1% | ±5% | | |
| ME60A1803Q01 | 18.0V | 3.30A | 60W | 180mV pk-pk | ±1% | ±5% | | |
| ME60A2403Q01 | 24.0V | 2.70A | 60W | 240mV pk-pk | ±1% | ±5% | | |
| ME60A4803Q01 | 48.0V | 1.35A | 60W | 480mV pk-pk | ±1% | ±5% | | |

Notes:

- 1. Measured at the output connector, with noise probe directly across output and load terminated with 0.1μF ceramic and 10μF low ESR capacitors. For 5V models, values listed are typical, 100mV pk-pk maximum.
- 2. Molex p/n 39-01-2060 or equivalent. See outline drawing for pinout information.
- 3. For Input Class I models: For AC GND connected to output common (-), insert a "B" in the part number where the "A" is located (TE60<u>B</u>1203F01).
- 4. All specifications are typical at nominal input, full load, at 25°C ambient unless noted.

^{*}Consult Factory for Table 9 compliance information.



General Specifications

| General Specific | Janon 5 | | |
|--------------------------|--|-------------------------------|--|
| AC Input | 100-240Vac, ±10%, 47-63Hz, 1∅ | Turn On Time | Less than 1 sec @115Vac, full load |
| Input Current | 115Vac: 1.5A, 230Vac: 0.75A | Hold-up Time | 20mS min., at full Load, 100Vac input |
| Inrush Current | 264Vac, cold start: will not exceed 40A | Overtemperature Protection | Will shutdown upon an overtemperature condition, auto-recovery. |
| Input Fuses | F1, F2: 2A, 250Vac fuses (line & neutral lines) provided on all models | Overload Protection | 130 to 180% of rating, Hiccup Mode |
| Earth Leakage Current | Input-GND: <500µA@264Vac, 60Hz, NC Output-GND: <4mA@264Vac, 60Hz, NC | Short Circuit Protection | Hiccup Mode, auto recovery. |
| Efficiency | >88%, typical | Overvoltage Protection | 130 to 150% of output voltage (max. 60V on 48V model), hiccup mode |
| Output Power | 60W continuous – See models chart for specific voltage model ratings. | | Input-Output: 2 MOPP Input-Ground: 1 MOPP Output-Ground: 1 MOPP |
| No Load Input Power | <0.210W (meets DoE Efficiency Level VI Requirements) | Safety Standards | EN/IEC/UL60601-1, 3rd edition and EN/IEC/UL60601-1-11:2010 for Home Healthcare |
| Ripple and Noise | See models chart on pg 1. | Operating Temperature | -20°C to +50°C. Derate above 40°C. Start Up at -40°C, full load, (warmup period before all parameters are within published specifications). |
| Output Voltage | See models chart on pg 1. | Temperature Derating | Derate output power above 40°C to TBD at 50°C |
| Transient Response | 500μs response time for return to within 0.5% of final value for any 50% load step over the range of 5% to 100% of rated load, $\Delta i/\Delta t < 0.2A/\mu s$. Max. voltage deviation is +/-3.5%. | Storage Temperature | -40°C to +85°C |
| Regulation | See models chart on pg 1. | Altitude | Operating: to 5000m. Non-operating: -500 to 40,000 ft. |
| Drop Test | 1.4m from table top to wooden platform, 4 faces. | Relative Humidity | 5% to 95%, non-condensing |
| Vibration | Operating: 0.003g/Hz, 1.5grms overall, 3 axes, 10 min/axis, 1-500Hz. Non-Oper.: random waveform, 3 minutes per axis, 3 axes and Sine waveform, Vib. frequency/acceleration: 10-500Hz/1g, sweep rate of 1 octave / minutes, Vibration time of 10 sweeps / axes, 3 axes | Shock | Operating: Half-sine, 20gpk, 10mS, 3 axes, 6 shocks total Non-Operating: Half-sine waveform, impact acceleration of 100G, Pulse duration of 6 mS, Number of shocks: 3 for each of the three axis |
| Dimensions | W: 2.67" x L: 4.25" x H: 1.29" W: 67.9mm x L: 108mm x H: 32.7mm | MTBF | >250,000 hours, full load, 110 & 220Vac input, 25°C amb., per Telcordia 332 Issue 6. |
| Weight | 400g | E-Cap Life | >7 year life based on calculations at 115Vac/60Hz & 230Vac/50Hz, ambient 25°C at 24 hrs per day, 365 days/year, 6 power up cycles per day. (80% load on 5V, 12V model) |

All specifications are typical at nominal input, full load, at 25°C ambient unless noted.

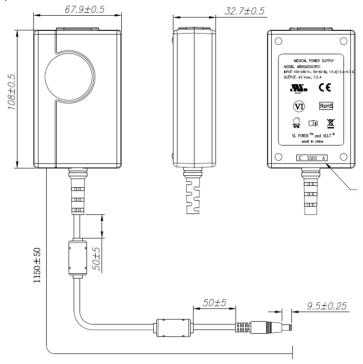


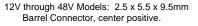
EMI/EMC Compliance

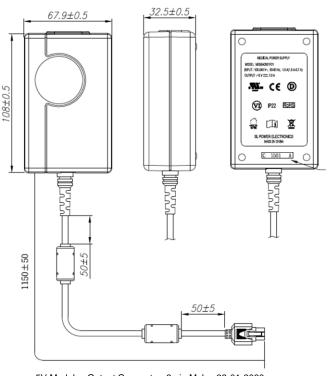
| Conducted Emissions: | EN55011/CISPR11 Class B, FCC Part 15.107, Class B: 6db margin typ, at 115 and 230Vac | | | |
|---|--|--|--|--|
| Radiated Emissions: | EN55011/CISPR11 Class B, FCC Part 15.109, Class B: 3db margin typ, at 115 and 230Vac | | | |
| Common Mode Noise: | High Frequency (100kHz-20MHz): <40mA pk-pk | | | |
| Electro-Static Discharge (ESD) Immunity on Power ports: | EN55024/IEC61000-4-2, Level 4: +/- 8kV contact, +/- 15kV air, Criteria A IEC60601-1-2, 4 th Edition, Table 4 | | | |
| Radiated RF EM Fields Susceptibility | EN55022/EN61000-4-3, 10V/m, 80MHz-2.7GHz, 80% AM at 1kHz IEC60601-1-2, 4 th Edition, Table 4 | | | |
| Electrical Fast Transients (EFT) /Bursts: | EN55024/IEC61000-4-4, Level 4, +/- 4.4kV, 100Khz rep rate, 40A, Criteria A IEC60601-1-2, 4 th Edition, Table 5 | | | |
| Surges, Line to Line (Diff Mode) and Line to GND (CMN Mode) | EN55024/IEC61000-4-5, Level 4, +/-2kV DM, +/-4kV CM, Criteria A Surpasses IEC60601-1-2, 4 th Edition requirements. | | | |
| Conducted Disturbances induced by RF Fields | EN55022/IEC61000-4-6, 3.6V/m – Level 4, 0.15 to 80Mhz; and 12V/m) in ISM and amateur radio bands between 0.15Mhz and 80Mhz, 80% AM at 1KHz IEC60601-1-2, 4 th Edition, Table 5 | | | |
| Rated Power frequency magnetic fields | EN55024/IEC1000-4-8, Level 4: 30 A/m, 50/60 Hz IEC60601-1-2, 4th Edition, Table 4 | | | |
| Voltage Interruptions, Dips, Sags & Surges | EN55024/IECEN61000-4-11:100% dip for 20mS, Criteria A100% dip for 5000mS (250/300 cycles), Criteria B60% dip for 100mS, Criteria B30% dip for 500mS, Criteria A IEC60601-1-2, 4th Edition, Table 5 | | | |
| Harmonic Current Emissions | EN55011/EN61000-3-2, Class A | | | |
| Flicker Test | EN61000-3-3 | | | |

All specifications are typical at nominal input, full load, at 25°C ambient unless noted.

Mechanical Drawing







5V Models: Output Connector: 6 pin Molex 39-01-2060 or equiv. Pins 1, 4 = (+), pins 3, 6 = (-), pins 2, 5 = NC

1) All dimensions in mm. Notes:

- 3) The unit should not be covered or enclosed to protect against excessive case temperature rise.



Connector Information

Standard models include a 2.5 x 5.5 x 9.5mm straight barrel type connector (Ault #3), center positive. Other standard options are listed below. The "03" in the standard model number is replaced by the applicable digits below:

| Connector | | | Connector | | |
|-----------|---|--|-----------|--|---|
| No. | Description | | No. | Description | |
| 02 | 2.0 x 5.5 x 9.5mm straight barrel plug - Center Positive | | 44 | 2.0 x 5.5 x 9.5mm straight barrel plug, locking - Center Positive | |
| 03 | 2.5 x 5.5 x 9.5mm straight barrel plug - Center Positive (Standard Models) | | 45 | 2.5 x 5.5 x 9.5mm straight barrel plug, locking - Center Positive | |
| 12 | 5 pin DIN-180 male connector (Pins 3, 5 = (+), pins 1, 2, 4 = (-)) | | 48 | 3 pin Snap n Lock, Kycon Kpp-3P or equivalent(Pin 1 = {+}, pin 2 = {-}) | 18 |
| 22 | 6 pin DIN male connector(Pins 1, 2 = (+), pins 4, 5 = (-)) | | 49 | 4 pin Snap n Lock, Kycon Kpp-4P or equivalent(Pins 1, 3 = (+), pins 2, 4 = (-)) | |
| 23 | 8 pin DIN male connector(Pins 3, 7 = (+), pins 1, 4, 6, 8 = (-), shell = FG)) | | 51 | 6 pin Minifit - Molex 39-01-2060 or equivalent (Pins 1, 4 = (+), pins 3, 6 = (-)) | |
| 32 | 9 pin "D" type, female (Pin 8 = (+), pin 5 = (-), all others = NC) | | 65 | Stripped and Tinned Leads | |
| 33 | 2.5 x 5.5 x 12.5mm straight barrel plug - Center Positive | | 70 | 2.0 x 5.5 x 11mm right angle barrel plug (high retention) - Center Positive | |
| 40 | 2.0 x 5.5 x 9.5mm right angle barrel plug (high retention) - Center Positive | | 71 | $2.5 \times 5.5 \times 11$ mm right angle barrel plug (high retention) - Center Positive | - Marie San |
| 41 | 2.5 x 5.5 x 9.5mm right angle barrel plug (high retention) - Center Positive | - Marie San | 72 | 2.0 x 5.5 x 9.5mm straight barrel plug (high retention, no spark) - Center Positive | |
| 42 | 2.0 x 5.5 x 11mm straight barrel plug (high retention) - Center Positive | | 73 | 2.5 x 5.5 x 9.5mm straight barrel plug (high retention, no spark) - Center Positive | |
| 43 | 2.5 x 5.5 x 11mm straight barrel plug (high retention) - Center Positive | The state of the s | 74 | EIAJ#5 style connector - Center Positive | |

Data Sheet © 2016 SL Power Electronics Corp. The information and specifications contained herein are believed to be correct at the time of publication. However, SL Power accepts no responsibility for consequences arising from reproduction errors or inaccuracies. Specifications are subject to change without notice.

www.slpower.com ME60 Rev 2.4 31-JAN-16 4